

Phragmites Field Guide: Distinguishing Native and Exotic Forms of Common Reed (Phragmites australis) in the United States

Jil Swearingen and Kristin Saltonstall May 19, 2010

Citation: Swearingen, J. and K. Saltonstall. 2010. *Phragmites* Field Guide: Distinguishing Native and Exotic Forms of Common Reed (*Phragmites australis*) in the United States. Plant Conservation Alliance, Weeds Gone Wild. http://www.nps.gov/plants/alien/pubs/index.htm

preface

This field guide is the outcome of a request by Brock Benson, Range Management Specialist with the U.S. Department of Agriculture in Utah, to have a handy guide for field use to help identify and differentiate between native and exotic forms of common reed. It is based on a powerpoint "Phragmented *Phragmites*" previously posted on the Weeds Gone Wild website. This field guide presents the most current information available on the origin, distribution, taxonomy, genetics and morphological differentiation of native and introduced forms of *Phragmites australis*.

The authors extend a special thanks to Robert Meadows, Delaware Mosquito Control Section, and to Dr. Robert Soreng and Dr. Paul Peterson, Smithsonian Institution Department of Botany, for their helpful review and contributions.

Images in this booklet were used with permission.
Credit is provided on each image as well as in the Image
Credits at the end of the document.

The booklet can be downloaded from the Plant Conservation Alliance's Weeds Gone Wild website (http://www.nps.gov/plant/alien/pubs/index.htm) and used without permission.

concencs

	Page
Title page	2
Preface	3
Contents	4
Introduction	5
What is <i>Phragmites australis</i> ?	5
History of Introduction	6
Ecological Threat	6
Cultural Importance and Uses	7
Distribution of North American lineages	9
Habitat	12
Growth and Spread	13
Telling Native from Exotic	15
Morphological Characteristics	16
Vegetative Characters	17
Floral Characters	18
Overview of Native Phragmites	21
Overview of Introduced <i>Phragmites</i>	22
Summary of Morphological Characters Used to	
Distinguish Native and Introduced <i>Phragmites</i>	23
Key to the Lineages of North America	
Phragmites australis	31
References	32
Image Credits	33
Information Sources	34

mcroduction

What is *Phragmites australis*?

Phragmites australis (Cav.) Trin. ex Steud, or common reed, is thought to be one of the most widespread plants on Earth and is found in marsh systems world-wide. It is an erect perennial grass 6-15 ft. (2-5 m) tall that remains standing through all seasons and is fairly easily recognized by its plume-like inflorescences. Although the species name 'australis' suggests it is native to Australia, it is believed to have originated from the Middle East. Recent research using genetic markers has demonstrated that three separate lineages occur in North America – one endemic and widespread (the native), one from Europe (the introduced invasive), and one whose nativity is currently unclear which occurs across the southern U.S. from California to Florida and into Mexico and Central America (the 'Gulf Coast' type).

History of Introduction

European forms of *Phragmites* were probably introduced accidentally to North America in ballast material sometime during the late 1700s or early 1800s. Introduced *Phragmites* first established along the Atlantic coast and then spread across the continent over the course of the 20th century. In Europe, *Phragmites* is grown commercially and used for thatching, fodder for livestock, and cellulose production. Ironically, it is declining in parts of Europe and its long term survivability is a concern to natural resource managers there.

Ecological Threat

Introduced *Phragmites* is a vigorous plant that, once established, rapidly takes over, creating dense patches that consume available growing space and push out other plants, including the native subspecies. It also alters wetland hydrology, increases the potential for fire, and may reduce and degrade wetland wildlife habitat due, in part, to its dense growth habit.


Cultural Importance and Uses

Native Americans used common reed to make arrow shafts, cigarettes, musical instruments, ceremonial objects, woven mats and other items. Preserved remains of native *Phragmites* that are 40,000 years old have been found in the Southwestern United States indicating that it is a part of the native flora of that region. In coastal areas, preserved rhizome fragments dating back 3,000 to 4,000 years before present have also been found in salt marsh sediments indicating that it is also native to these habitats.












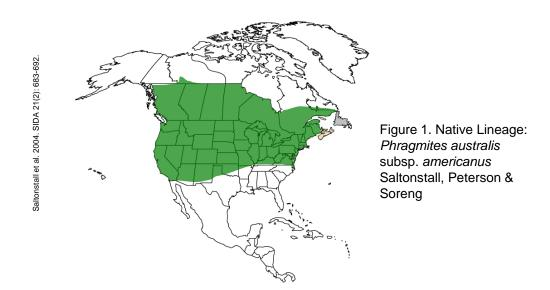
Artifacts from Anasazi Indians, Tucson, Arizona. Top row (I to r): prayer stick, flutes, cigarettes; Bottom row (I to r): Mat woven from leaves; mat made from stems. (All photos by K. Saltonstall).



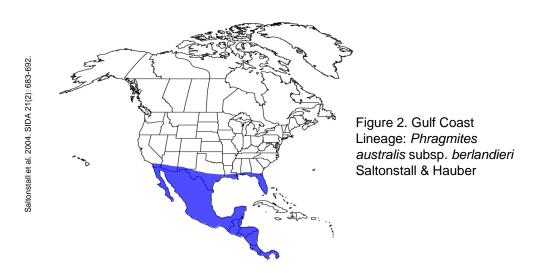
Phragmites is also used to construct hunting blinds. This duck blind in Maryland along Marshyhope Creek, a tributary of the Nanticoke River, was constructed of introduced *Phragmites* adjacent to a stand of native *Phragmites*. No introduced *Phragmites* was found along the creek at the time of surveying indicating it was brought in for the purpose of making the blind.

Distribution of North American Lineages

Phragmites australis occurs today throughout the lower 48 states and southern Canada. It is not found in Hawaii or Alaska. In North America, Phragmites is represented by three distinct lineages based on genetic analysis. One is native and endemic to North America, one is found in both North and South America, and the third is introduced and invasive. The native endemic lineage (Phragmites australis ssp. americanus Saltonstall, Peterson and Soreng) (Fig. 1) was historically widespread, occurring throughout Canada and most of the U.S. except for the Southeast (Texas to Florida and north to South Carolina). It remains widespread in the western U.S.



In the eastern U.S., the native has been largely replaced by the invasive lineage and is found in scattered locations throughout its historic range. Some remaining populations occur along several major rivers on the eastern shore of Maryland, part of the Chesapeake Bay watershed. In the Midwest and western U.S., native *Phragmites* persists in many natural areas and has been shown to be actively dispersing to new sites in recent years.



The 'Gulf Coast lineage' has been recognized as *Phragmites australis* subsp. *berlandieri* Saltonstall & Hauber (Fig. 2). Its distribution is restricted to the southernmost states and it has been introduced to southern Arizona and California. It is not clear at this time if it is truly native to the U.S. or spread north from populations in Mexico and Central America.

The invasive lineage of *Phragmites australis* (Fig.3) was likely introduced from Europe. It is now found throughout the continental U.S. and in southern portions of six Canadian provinces. In the southern U.S., where it overlaps with the Gulf Coast lineage, the invasive form has been confirmed to occur around the Mississippi River delta and has the potential to spread further to other parts of the Gulf Coast. South of the U.S. border, its distribution is not known.

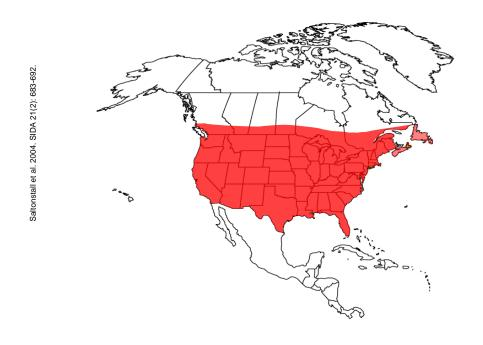


Figure 3. Introduced Lineage: Phragmites australis (Cav.) Trin. ex Steud,

Habitat

The habitat associations of native and introduced *Phragmites* overlap extensively. While both are found in tidal and non-tidal wetlands, inland marshes and fens, and along lakes and rivers, introduced *Phragmites* is more likely to be found in disturbed sites where soil may have been exposed and nutrient inputs may be high, such as along roadsides, construction sites, near agricultural



Native *Phragmites* in the Grand Canyon, Arizona.

fields, or near developed shorelines. Although the ecology of *Phragmites* in the West is not well studied native *Phragmites* is typically found in desert seeps, springs, lacustrine and riparian systems. However, these wetlands are widely scattered, the overall abundance of native Phragmites is probably low across the region.

Growth and Spread

Spread of *Phragmites* to new locales is through seed, which is dispersed by wind and water, and vegetative means, through the movement of rhizomes or rhizome fragments. Individual *Phragmites* plants produce hundreds to thousands of seeds per year. While seed



Florets of Phragmites australis taking flight.

viability is highly variable and there appears to be a great deal of inter-annual variation in fecundity, sufficient seed is dispersed to overcome these impediments.



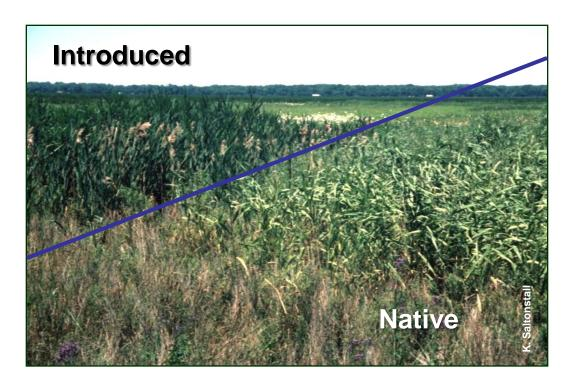


Rhizomes of introduced *Phragmites australis:* (L) Rhizomes exposed by wave action (R. E. Meadows); (R) Close-up view of rhizomes (Ohio State Weed Lab Archive, The Ohio State University).

Below ground, introduced *Phragmites* forms a dense network of roots and rhizomes which can extend downward several feet. It spreads horizontally by sending out rhizome runners which can grow 10 or more feet in a single growing season if conditions are optimal. New populations of the introduced type of *Phragmites* may appear sparse for the first few years after establishment but the plant's rapid rate of growth and spread allows it to form a pure stand fairly rapidly. Along rivers and coastal shorelines, fragments of rhizomes transported from infested sites far away settle in new spots and become rooted. Rhizome fragments may also be moved by heavy machinery.

celling nacive from exocic

In the picture below, two different forms of *Phragmites* are fairly recognizable based on color (the native form is on the right). However, because plants are often not found side-by-side, it can be very difficult to determine which form you have. There are also many overlaps in characters, making it necessary to look at multiple factors when making a determination based on morphology.



On the following pages, morphological characteristics that help differentiate between the introduced and native forms of *Phragmites* are described and illustrated.

Morphological Characters

Vegetative and floral characteristics have been found to be useful in differentiating between exotic and native forms of *Phragmites*. Vegetative features include the length of the ligule, degree to which the leaf sheath adheres to the culm (grass stem), culm color, presence or absence of spots on the culm, and leaf blade color. Stem density, a measure of growth habit rather than a morphological character, can also be used to differentiate between native and non-native forms but is not always diagnostic. Floral characters include the length of the lower and upper glumes. These characters are defined and depicted in detail on the pages that follow. Characters marked with an asterisk (*) are the most diagnostic when distinguishing native from introduced *Phragmites*.

vegetative characters

Leaf blade and sheath.

Grass leaves consist of a leaf blade (upper portion) and a leaf sheath (lower portion) separated by a ligule. The lower portion of the leaf sheath typically wraps tightly around the culm (stem).

Ligule. A membranous or hairy outgrowth on the upper leaf surface at the juncture of the leaf blade and leaf sheath. It can range from a thin membrane to a thickened appendage. In *Phragmites* the ligule is rimmed by a fringe of hairs.

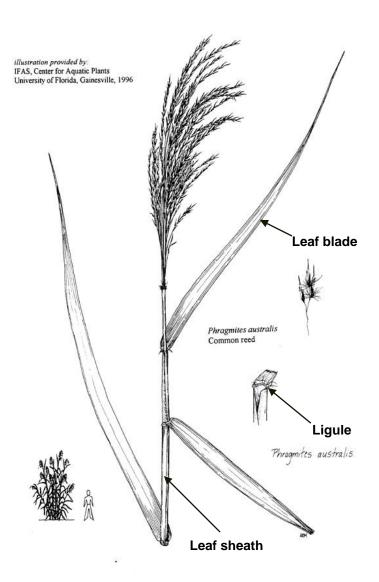
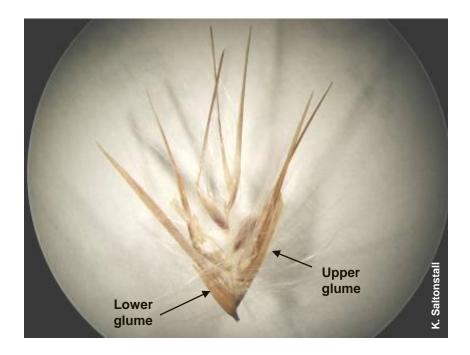


Illustration provided by: IFAS, Center for Aquatic Plants, University of Florida, Gainesville, 1996.

floral characters



A spikelet of *Phragmites* showing lower pair of glumes and individual florets

Spikelet. The spikelet is the primary inflorescence in grasses.

Floret. A floret is an individual grass flower.

Glume. The glumes are the bracts at the very base of a grass spikelet. There are usually two - a lower and an upper glume, but in some grasses there is only one and in other grasses there are none.

a note of caution

The following pages will provide guidance for determining which *Phragmites* lineage you are dealing with. However, genetic evidence through DNA analysis, if available, is the most reliable and definitive method. Due to the plasticity of the species and its ability to adapt to a wide range of conditions, it is difficult to distinguish definitively the native and introduced forms of *Phragmites* without genetic testing.

The morphological characteristics described here can be used to determine a population's lineage. The characters can be subtle (e.g., color variation) and subjective making positive identification difficult. Given this, an assignment of native or introduced status to a population should not be made unless several characters clearly match the patterns shown in the following slides. Some features (ligule length, glume length, leaf sheath adherence) are more diagnostic than others and should always be used when attempting to identify *Phragmites*

populations. Even then it will not be a simple task. A taxonomic expert should be contacted to confirm identification before any control projects are implemented to avoid eradication of native populations.

Additionally, these characters should NOT be used to distinguish between *Phragmites* populations along the Gulf of Mexico. In this area, the **Gulf Coast type** occurs and is very similar in appearance to the introduced lineage. Because the Gulf Coast type has also been found in southern Arizona and California, where it may have been recently introduced, caution must be taken when identifying *Phragmites* populations in these areas as well.

overview of native phragmites

Growth habit/density. Native *Phragmites* typically occurs in low density stands often comingled with other native plants but it can occur in very dense stands more typical of the introduced form.

*Leaf sheaths fall off the culm easily once the leaf dies particularly at the lower nodes where they may no longer be present when the plant flowers.

Leaves are typically lighter in color than the exotic, often yellow-green.

Culms (stems) are somewhat delicate, smooth to the touch, appear somewhat shiny and often have a red to chestnut color towards the base, particularly where the leaf sheaths have opened up or fallen away from the culm, exposing the typically enclosed culm to direct sunlight. Culms may not remain standing through the winter.

Spots on culms can occur and are caused by a native fungus that has not adapted to the exotic form.

Flowers occur 3-4 months after spring growth is initiated; the inflorescence plumes may be sparse in comparison to the exotic forms and may not persist though the winter.



Detaching leaf sheaths



Red color on exposed internode area of culm





overview of incroduced phragmices

Growth habit/density. Introduced *Phragmites* typically forms very dense stands which include both live stems and standing dead stems from the previous year's growth.

*Leaf sheaths adhere tightly to the culm throughout the growing season and persist on the culm as long as it remains standing.

Leaves are blue green and usually darker than the native forms.

Culms can reach 15 feet, are very rigid, and are slightly ridged with a rougher texture than the native.

No spots on culms. Fungal spots are not typically present but here may be some mildew.

Flowers occur typically in August and September and form bushy panicles that are usually purple or golden in color.



Live and dead culms form a dense monoculture



No red color at internode





Summary of Morphological Characters that Distinguish Native & Introduced *Phragmites australis*

Character	Native	Introduced
*Ligule length	>1.0 mm	<1.0 mm
*Lower glume length	3.0 – 6.5 mm Most >4.0 mm	2.5 – 5.0 mm Most <4.0 mm
*Upper glume length	5.5 – 11.0 mm Most >6.0 mm	4.5 – 7.5 mm Most <6.0 mm
*Adherence of dead leaf sheaths	Loose, drop off easily	Tight, remain on dead stems
*Growth form (stem density)	Typically in mixed communities, stem density may be low to high, dead stems less likely to persist to the next growing season.	Often grows as a monoculture, stem density is high, dead stems often persist to the next growing season.
Culm texture	Smooth, shiny	Dull or flat color, slightly ridged
Culm color	May be dark red at nodes and internodes, where exposed to UV. May be green as well.	Typically green, occasionally see some red color at the lower nodes
Spots on culms	May be present	Not present, mildew may be present
Leaf color	Lighter, yellow green to dark green	Typically darker green, but may be lighter in saline areas

^{*}Indicates most diagnostic features.

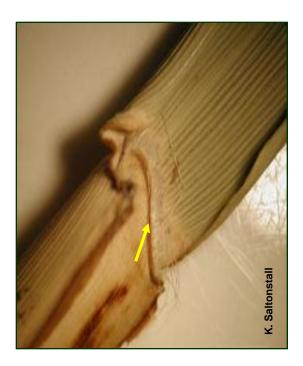
*ligule length

Native



> 1 mm (1.0 - 1.7 mm)

Introduced



< 1mm (0.4 - 0.9 mm)

Measurements of ligule length should include the hairy fringe of the ligule membrane. Measure at the center and on either side, then take an average. Longer hairs break off easily and are not diagnostic.

*zlume length

Introduced

Lower glume: 2.5-5.0 mm

(most < 4.0)

Upper glume: 4.5-7.5 mm

(most < 6.0)

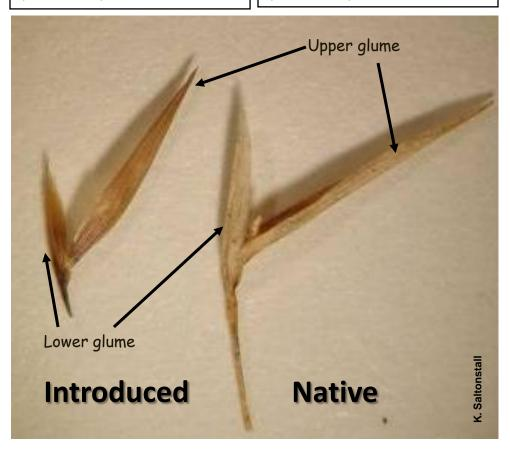
Native

Lower glume: 3.5-6.5 mm

(most > 4.0)

Upper glume: 5.5-11.0 mm

(most > 6.0)



Note: Measure from the base of the glume to its tip. Take measurements for at least 5 glumes (upper or lower) and then average.

*leaf sheath persistence



Most leaf sheaths are <u>missing</u> or very loosely attached to over-wintering culms.



Most leaf sheaths are present and tightly adhering to culms.

culm color

The red-purple coloration of the culm is more common on the native *Phragmites* (right and below), where the leaf sheaths have opened up or totally fallen away, exposing the culm to direct sunlight. Internodes may or may not show red color.




Native Introduced

F. Meadows

Sometimes a little red may be seen on the introduced form (left) but it is usually limited to lower nodes.

spors on culm



The black spots sometimes found on culms of native Phragmites are caused by a native fungus. Culms of the introduced Phragmites may have a sooty like mildew but do not have the distinctive black fungal spots.

scem densicy



Native Phragmites

Native *Phragmites*can occur as a
monoculture but
typically co-occurs with
other plant species;
stem density ranges
from low to high.



Introduced Phragmites

Introduced *Phragmites* typically grows as a monoculture; stem density is very high but young, newly established populations and those in areas of high salinity may be less dense.

leaf color

Native



Typically lighter yellow-green

Introduced



Typically darker blue-green

*Color differences are very subjective and are easiest to distinguish when seen side-by-side.

Key to Lineages of *Phragmites* australis in North America

(Saltonstall and Hauber 2007)

1. Ligules 1.0—1.7 mm long; lower upper glumes 5.5—11.0 mm long; le sheaths caducous with age; culms e shiny; rarely occurs in a monoculture H, S, Z, AA, AB, AC (see Saltonstall	emmas 8.0—13.5 mm long; leaf exposed in the winter, smooth and e; chloroplast DNA haplotypes A-2002, 2003)
1. Ligules 0.4—0.9 mm long; lower glumes 4.5—7.5 mm long; lemmas 7 not caducous with age; culms not ex shiny or ridged and not shiny; usuall chloroplast DNA haplotypes I or M.	7.5—12.0 mm long; leaf sheaths sposed in the winter, smooth and
2. Culms smooth and shiny; southe Mexico, Texas to Florida, throughout chloroplast DNA haplotype I	Mexico and Central America;
2. Culms ridged and not shiny; sout Columbia to Quebec south throughout chloroplast DNA haplotype M	out the Continental United States;

references

- Bargeron, C., J. Swearingen, L. Mehrhoff, and D. Waitt. 2010. Invasive Plant Atlas of the United States. University of Georgia, Center for Invasive Species and Ecosystem Health. http://www.invasiveplantatlas.org/subject.html?sub=3062
- Chambers, R.M., L.A. Meyerson, and K. Saltonstall. 1999. Expansion of *Phragmites australis* into tidal wetlands of North America. Aquatic Botany 64:261-273.
- Kiviat, E. and E. Hamilton. 2001. *Phragmites* use by native North Americans. Aquatic Botany 69 (2-4):341-357.
- Meadows, R. and Saltonstall, K. 2007. Distribution of native and introduced *Phragmites australis* in freshwater and oligohaline tidal marshes of the Delmarva Peninsula and southern New Jersey. Journal of the Torrey Botanical Society 134 (1):99-107.
- Saltonstall, K. 2006. *Phragmites*: Native or Introduced? Integration and Application Network, University of Maryland Center for Environmental Science, 4pp. http://ian.umces.edu/pdfs/iannewsletter7.pdf
- Saltonstall, K. 2002. Cryptic invasion by a non-native genotype of *Phragmites australis* into North America. Proceedings of the National Academy of Sciences, USA 99(4):2445-2449.
- Saltonstall, K. 2003. A rapid method for identifying the origin of North American *Phragmites* populations using RFLP analysis. Wetlands 23(4):1043-1047.
- Saltonstall, K. and D. Hauber. 2007. Notes on *Phragmites australis* (Poaceae: Arundinoideae) in North America. J. Bot. Res. Inst. Texas 1(1):385-388
- Saltonstall, K., P.M. Peterson, and R. Soreng. 2004. Recognition of *Phragmites australis* subsp. *americanus* (Poaceae: Arundinoideae) in North America: evidence from morphological and genetic analyses. Sida 21(2):683-692.
- USDA NRCS Plants Database. Common Reed (*Phragmites australis*). http://plants.usda.gov/java/profile?symbol=PHAU7

mage credics

Image Credit Bernd Blossey Cornell University Ecology and Management of Invasive Plants Ithaca, New York	Slide (image no.) 21 (4), 22 (4)
Ken Chamberlain The Ohio State University Columbus, Ohio	13
Robert Meadows North Delaware Wetland Rehabilitation, Program Delaware Mosquito Control Section Newark, Delaware	8, 14 (1), 21 (3), 22 (3), 26 (1, 2), 27 (2), 28
Leslie Mehrhoff	29 (2)
Ohio State Weed Lab Archive The Ohio State University Columbus, Ohio	14 (2)
Kristin Saltonstall Smithsonian Tropical Research Institute Panama City, Panama	7 (all), 12, 15, 18, 21 (1, 2), 22 (1, 2), 24 (1, 2), 25, 27 (1), 29 (1), 30 (1, 2)
Jil Swearingen National Park Service -National Capital Region Center for Urban Ecology Washington, D.C.	1
University of Florida Center for Aquatic and Invasive Plants Gainesville, Florida	17

information sources

The following websites provide additional information on identifying, controlling and better understanding *Phragmites*.

Ecology and Management of Invasive Plants
http://www.invasiveplants.net/phragmites/morphology.htm

Georgian Court University Phragmites Education Page http://gcuonline.georgian.edu/wootton_l/phragmites.htm

Invasive Plant Atlas of the United States http://www.invasiveplantatlas.org/

Plant Conservation Alliance, Weeds Gone Wild http://www.nps.gov/plants/alien/fact/phau1.htm

Wisconsin Wetlands Association
http://www.wisconsinwetlands.org/phragmites.htm